IMPORTANT: PLEASE RETAIN THIS INSTRUCTION MANUAL FOR FUTURE REFERENCE



2005 CHRYSLER 300 "ULTIMATE", "HEAVY METAL", "EURO", "CENTER BAR" & "DOUBLE MESH" MESH GRILLE INSTALLATION INSTRUCTIONS D 11 G5R

Notes to the Technician: E&G is proud to present this package to you and reminds you that for technical information, contact Lynn Eash or Lee Clary at 410-381-4900. Do not attempt installation any E&G product without first reading the detailed instructions. E&G Classics will not warrant the detailed instructions.

 Copyright © 2004 by E&G Classics, Inc.


 All right reserved. The reproduction or utilization of this work in any form or 0means, no known or hereafter invented, util including xerography, photocopying, and recording, and in any information storage retrieval system is forbidden 15.


 NL
 writhout written permission of owners.

	INSTALLATION INSTRUCTIONS	D 11 G5R	damaged parts or vehicle of	e due to altere	damaged parts or vehicle due to altered installation instructions. Without written permission of owners.	m is forbidden ion of owners.
"Heavy Metal" Pa	Part # 1099-0104-05	"EURO	"EURO" Part # 1099-0103-	-05	"Center Bar" Part # 1099-0104-05CB	1-05CB
Quantity Description	n Part No.	Quantity [Description	<u>Part No.</u>	Ouantity Description	<u>Part No.</u>
1 Mesh Grille Insert (includes)	iudes)	1"Euro" N	idudes)	000_0027_05	<u>8</u>	
Stainless Steel Mesh Insert	Insert 1099-0040-05	Stainless	Stainless Steel Mesh Insert1	1099-0040-05	Stainless Steel Mesh Insert 1	099-0040-05
4 Piece Retainer	Top 1	4 Piece Retainer		Top 1099-0041-05	Top 1	099-004 1-05
			I /R Side 1	Bottom 1099-0042-05		099-0042-05
7' of Black Edge Guard	rd 1999-0073-00	7' of Blac	7' of Black Edge Guard1	999-0073-00	7' of Black Edge Guard 19	1999-0073-00
(10) 3/16"x 1/2"x .062" Black Nylon Washers	ack Nylon Washers 1	(10) 3/16">	ack Nylon Washers 1	999-0256-00	ack Nylon Washers	1999-0256-00
(14) 8-32 S.S. Hex Nuts		(14) 8-32	14) 8-32 S.S. Hex Nuts 1	999-9072-00		1999-9072-00
Small "E&G Classics" Emblem		Small "E&	Small "E&G Classics" Emblem1	999-0268-00		999-0268-00
1 Hardware Kit (components listed below)	sted below) 1	1 Hardwar	below)	099-1902-05	below)	1099-1902-05
	k Washers 1	6 1/8" I.D.)	k Washers	00-7220-6661	k Washers 1	999-0227-00
6 8-32 ESNA Hair Nuts				000 0000 05 00		1000-0005-00
1 S.S. Emblem Surround		1 S.S. Emb	S.S. Emblem Surround1	099-0044-05	1 S.S. Emblem Surround 10	1099-0044-05
1 Double Faced Tape fo	nblem Assembly 1	1 Double Fa	nblem Assembly 1	099-0197-05	nblem Assembly	099-0197-05
1 E&G Multi-Color Emblem	blem 1099-0046-05	1 E&G Mult	E&G Multi-Color Emblem 1	1099-0046-05	1 E&G Multi-Color Emblem 10	099-0046-05
"Ultimate" Part	Part # 1099-0104-05C	Double N	Double Mesh Part # 1099-0105)5-05	Double Mesh Center Bar Part # 1099-0105-05CB	105-05CB
Quantity Description	n Part No.	Quantity D	<u>Description</u>	Part No.	Quantity Description	Part No.
1 Ultimate Mesh Grille Insert (includes)	e Insert (includes)	1 Double I	includes)			
	Chrome PlatedStainless Steel Mesh Insert1099_0040_05C	Double M	Double Mech Stainless Steel Overlav 1	1099-0049-05		1099-0049-05
4 Piece Retainer	4 Piece Retainer Top 1099-0041-05	Double N	ert	1099-0020-05	Double Mesh Stainless Steel Mesh Insert 10	1099-0020-05D
	Bottom 1099-0042-05	4 Piece Retainer	Top 1	099-0041-05	-	1099-0041-05
	1		Bottom 1	099-0042-05	Bottom	1099-0042-05
Chrome Plated 3D Emblem Top			L/R Side 1	099-0043-05	L/R Side 10	1099-0043-05
Chrome Plated 3D Emblem Center.	1099_0053_05	(10) 3/167	(10) 3/16 X 1/2 X .062 Black Nylon Wasners 1999-9072-00 (14) 8-33 S S Hev Ni its	00-9520-666	(10) 3/16"X 1/2"X .062" Black Nylon Wasners 1 999-0256-00 1141 8-33 5 5 Hev Nute	00-0220-00
(10) 3/16"x 1/2"x .062" Black Nylon Washers	Ishers	Small "E&	nblem	999-0268-00	nblem	00-8920-661
(18) 8-32 S.S. Hex Nuts	ts1999-9072-00	1 Hardwar	sted below)	1099-1902-05	sted below)	1099-1902-05
Small "E&G Classics" Emblem	-	6 1/8" I.D.)	k Washers 1	999-0227-00	k Washers 1	999-0227-00
1 Hardware Kit (components listed below)	isted below) 1	6 8-32 ESN		999-0065-00	8-32 ESNA Half Nuts 1	999-0065-00
	< Washers	1 Hole Dri		099-0039-05		099-0039-05
6 8-32 ESNA Half Nuts		1 S.S. Emb	S.S. Emblem Surround1	099-0044-05	1 S.S. Emblem Surround 10	099-0044-05
1 Hole Drilling Template		1 Double Fa	nblem Assembly 1	099-0197-05	nblem Assembly 1	199-0197-05
1 E&G Multi-Color Emblem	em1099-0046-05	1 E&G Mult	E&G Multi-Color Emblem 1	099-0046-05	1 E&G Multi-Color Emblem 1 C	099-0046-05

IMPORTANT

The exposed edges of the stainless steel grille and mesh can be extremely sharp. Please handle with care.





- 1 washers and 8-32 ESNA lock nuts and tighten. 6
- For "Heavy Mesh", "Euro", "Center Bar" & "Double Mesh" ing and press the emblem surround firmly into place. backing, align the emblem surround, pull out the tape backround. Peel back a small section of the double faced tape back of the emblem surround. Align the E&G emblem sur prints. Install the supplied double faced tape ring to the emblem surround with alcohol to remove grease & finger grilles only: Clean the top of the stainless surround and

 - 15. surround. install the emblem in the center of the E&G emblem gerprints. Peel the backing from the E&G emblem and emblem recess with alcohol to remove grease and fin-For all grilles: Make sure to thoroughly clean the

16.

extensions that originally fit into the front grille opening

top mounting bosses and trimming the left and right

Irim the front tag bracket (if equipped), removing the

recess. When finished, the modified tag bracket should


look this this.

īω

Once all the mounting studs are passed through the

enlarged factory mounting holes, install black plastic

ω



17. Align the modified front tag bracket below the mesh grille (where shown). Install the modified tag bracket back onto the bumper cover by drilling new 3/32" mounting holes and reusing the factory screws (DO NOT OVERTIGHTEN). Reinstall the radiator support panel cover (not shown).

WARRANTY INFORMATION:

E&G Cassics, Inc. warrants its chrome parts and products to be free from defects in material, workmanship or finish for Thirty-Six (36) months from the date of shipment by E&G. This warranty is limited to the repair or replacement, at E&G Classics option, of the defective part or product.

To obtain performance under this warranty you must:

- 1.) Present your E&G unit to an authorized distributor in your area with proof of purchase.
- 2.) If no distributor is available, contact E&G Classics (address below) for authorization to return unit.
- μ Returns -All unauthorized returns will be refused. Merchandise approved by E&G for return must have been purchased within the Thirty-Sk (36) months. All returns require an authorization number obtained from E&G and the actual return must be accompanied by the writ-ren authorization form filled out completely. All merchandise must be inspected upon receipt and shortages reported within 48 hours. All merchandise must be in a resalable condition. Merchandise must be packed carefully in the original packing. If original packing is no longer usable, repact kern(s) comparable to original mannee. All returns are subject to a 25% handling charge. Special order items are not returnable. Defective merchandise must have an explanation of the problem. No credit will be issued unless invoice number and date of purchase has been supplied. Manufacturer shall be sole judge of defects in a product.
- 4.) UPS accounts All returns must be prepaid. Do not send return shipments freight collect. Once E&G has made its decision and it is a claim against our warranty policy, E&G will credit incoming freight on damaged parts
- 5.) No discontinued part or parts changed due to body style are returnable.

For Return Authorization, write or telephone: E&G Classics, Inc., 8910 McGaw Court, Columbia, MD 21045 (410) 381 4900 Attn.: Return Department

You are responsible for inspecting all packages containing E&G Classics' parts and product immediately upon their receipt and must file a claim with the carrier for any damage disclosure by such inspection and notify E&G classics in writing at the above address of any such damage. This warranty does not extend to any of our products which have been subject to misuse, neglect, accident or have been altered or repaired in any way. This warranty does not cover any accidental or consequential damages for any breach of this warranty greement. E&G Classics shall have no responsibility for any loss of time, inconvenience, commercial damage, nor shall E&G be liable for any injury or damage to persons or property by reason of any defect in material, workmanship or finish of its parts or products. This warranty gives you specific have no responsibility for any loss of time, inconvenience, commercial damage, nor shall E&G be liable for any injury or damage to persons or property by reason of any defect in material, workmanship or finish of its parts or products. This warranty gives you specific have no responsibility for any loss of time, inconvenience, commercial damage, nor shall E&G be liable for any injury or damage to persons or property by reason of any defect in material, workmanship or finish of its parts or products. This warranty gives you specific have no responsibility for any loss of time, inconvenience, commercial damage, nor shall E&G be liable for any injury or damage to persons or property by reason of any defect in material, workmanship or finish of its parts or products. This warranty gives you specific have been attended to any injury or damage to persons of any defect in material, workmanship or finish of its parts or products. This warranty gives you specific have been attended to any injury or damage to persons of any defect in material, workmanship or finish of its person of the person of legal rights and you may also have other rights which may vary from state to state.